

SURFACE MOUNT DISPLAY

Part Number: KCSA56-107

Super Bright Yellow

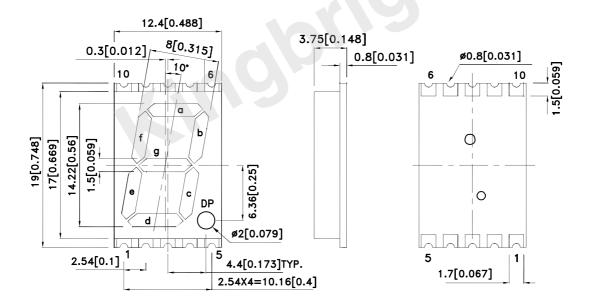
Features

- 0.56 inch digit height.
- Low current operation.
- Excellent character appearance.
- Mechanically rugged.
- Gray face, white segment.
- Package: 400pcs/ reel.
- Moisture sensitivity level : level 2a.
- RoHS compliant.

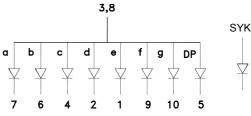
Description

The Super Bright Yellow device is made with AlGaInP (on GaAs substrate) light emitting diode chip.

Package Dimensions& Internal Circuit Diagram











- 1. All dimensions are in millimeters (inches), Tolerance is ±0.25(0.01")unless otherwise noted.
- The specifications, characteristics and technical data described in the datasheet are subject to change without prior notice.
 The gap between the reflector and PCB shall not exceed 0.25mm

SPEC NO: DSAF9108 **REV NO: V.9A** DATE: MAR/15/2013 PAGE: 1 OF 5 APPROVED: WYNEC **CHECKED:** Joe Lee DRAWN: Y.Liu ERP: 1351000399

Selection Guide

Part No.	Dice	Lens Type	Iv (ucd) [1] @ 10mA		Description
			Min.	Тур.	-
KCSA56-107	Super Bright Yellow (AlGaInP)	White Diffused	31000	76000	Common Anode,Rt. Hand Decimal.
			*14000	*29000	

Note:

- Luminous intensity/ luminous Flux: +/-15%.
 * Luminous intensity value is traceable to the CIE127-2007 compliant national standards.

Electrical / Optical Characteristics at TA=25°C

Symbol	Parameter	Device	Тур.	Max.	Units	Test Conditions
λpeak	Peak Wavelength	Super Bright Yellow	590	10	nm	I==20mA
λD [1]	Dominant Wavelength	Super Bright Yellow	590		nm	I==20mA
Δλ1/2	Spectral Line Half-width	Super Bright Yellow	20		nm	I=20mA
С	Capacitance	Super Bright Yellow	20		pF	VF=0V;f=1MHz
VF [2]	Forward Voltage	Super Bright Yellow	2.0	2.5	V	IF=20mA
lr	Reverse Current	Super Bright Yellow		10	uA	VR=5V

Notes:

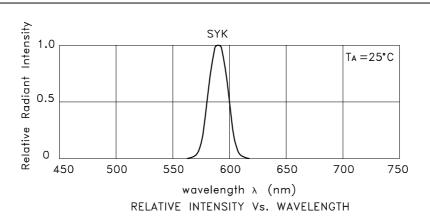
- 1.Wavelength: +/-1nm.
 2. Forward Voltage: +/-0.1V.
 3. Wavelength value is traceable to the CIE127-2007 compliant national standards.

Absolute Maximum Ratings at TA=25°C

Parameter	Super Bright Yellow	Units	
Power dissipation	75	mW	
DC Forward Current	30	mA	
Peak Forward Current [1]	175	mA	
Reverse Voltage	5	V	
Operating / Storage Temperature	-40°C To +85°C		

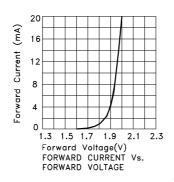
1. 1/10 Duty Cycle, 0.1ms Pulse Width.

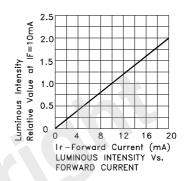
SPEC NO: DSAF9108 **REV NO: V.9A** DATE: MAR/15/2013 PAGE: 2 OF 5 APPROVED: WYNEC **CHECKED:** Joe Lee DRAWN: Y.Liu ERP: 1351000399

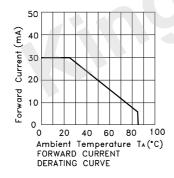


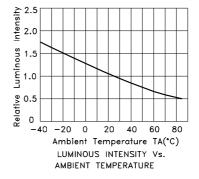
Super Bright Yellow

KCSA56-107



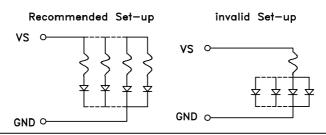






CIRCUIT DESIGN NOTES

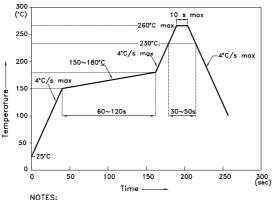
- 1.Protective current—limiting resistors may be necessary to operate the Displays.
- 2.LEDs mounted in parallel should each be placed in series with its own current—limiting resistor.



SPEC NO: DSAF9108 APPROVED: WYNEC REV NO: V.9A CHECKED: Joe Lee DATE: MAR/15/2013 DRAWN: Y.Liu PAGE: 3 OF 5 ERP: 1351000399

KCSA56-107

Reflow Soldering Profile For Lead-free SMT Process.



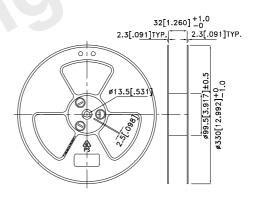
- NOTES:

 1.We recommend the reflow temperature 245°C(+/-5°C).The maximum soldering temperature should be limited to 260°C. 2.Don't cause stress to the epoxy resin while it is exposed to high temperature.
 3.Number of reflow process shall be 2 times or less.

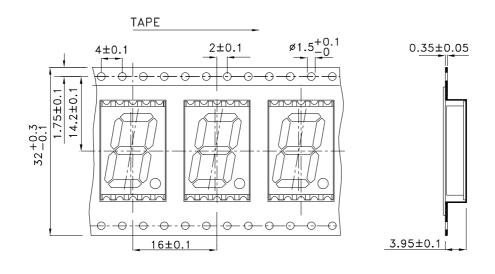
Recommended Soldering Pattern (Units: mm; Tolerance: ± 0.15)

2.54X4=10.16 2.54 1.7

Reel Dimension

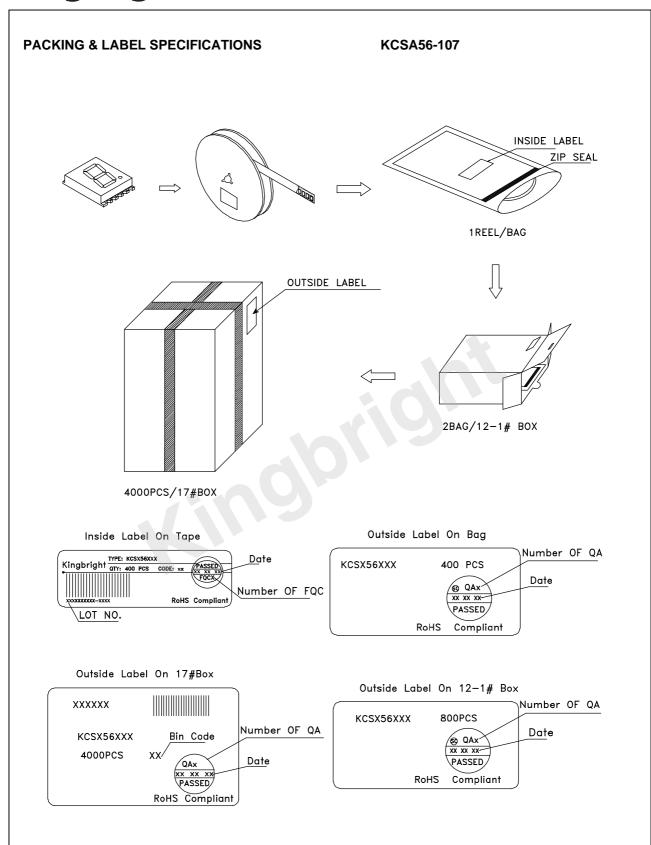


Tape Specifications



SPEC NO: DSAF9108 APPROVED: WYNEC **REV NO: V.9A CHECKED:** Joe Lee DATE: MAR/15/2013 DRAWN: Y.Liu

PAGE: 4 OF 5 ERP: 1351000399



Detailed application notes are listed on our website. http://www.kingbright.com/application notes

SPEC NO: DSAF9108 APPROVED: WYNEC REV NO: V.9A CHECKED: Joe Lee DATE: MAR/15/2013 DRAWN: Y.Liu PAGE: 5 OF 5 ERP: 1351000399